

Certification of Product Declarations

Application of the Council Directive 2011/65/EU and its amendment directive 2015/863/EU on the restriction of the use of certain hazardous substances in the electrical and electronic equipment

Certificate No.: C-STSGZ1900073

Product Name	:	Smart counter scale
Model(s) No.	:	ACS-L2503
Series Model		ACS-L2501 · ACS-L2502
Brand Name	:	SUNMI
Holder	:	Shanghai Sunmi Technology Co.,Ltd.
Address	:	4 Place Amédée Bonnet, 69002 Lyon, France
		STC Tast Convisor

Validation of the certificate are subject to:

- The compliance to the surveillance requirements
- Conditions of restriction as stipulated in the test report

The applicant of the certificate is authorized to use this certificate in connection with EC declaration of conformity to the Directive. The certificate is only applicable to the equipment described above.



Guangzhou Depuhua Test Services Co., Ltd. A301, 3/F., Xinhui Building, Guanqiao, Shilou, Panyu District, Guangzhou, Guangdong, China Tel: +86-(0)20 6664 1688 Fax: +86-(0)20 6664 1699 E-mail:sts@stsapp.com







EU – TYPE EXAMINATION CERTIFICATE RADIO EQUIPMENT DIRECTIVE 2014/53/EU Annex III Module B

MANUFACTURER				
Name		Shanghai Sunmi Technology Co.,Ltd.		
Address	9.S	Room 605, Block 7, KIC Plaza, No. 388 Song Hu Road Yang Pu District		
Contact Name & Title		Zhang Wentang		
Phone number & Email		86-18721763396 & zhangwentang@sunmi.com		

PRODUCT DESCRIPTION

Trademark/Trade Name :	SUNMI
Model Number :	F4600
Product Description :	Self-Checkout Kiosk

TECHNICAL DOCUMENTATION

Identification :	F4600		
Signed by (Name & Title) :	Zhang Wentang	Date :	February 25, 2019
Company Name :	Shanghai Sunmi Technology Co.,Ltd.		

NOTIFIED BODY

Certificate issued by :	Notified Body 1177, TIMCO Engineering, Inc.			
Certificate number :	TCF-455CC19			
Name and Signature :	Bruno Clavier Bruno Clavier	Date :	March 5, 2019	

The device shall be marked as follows: $C \in$

Based on the evidence presented in the Technical Documentation, TIMCO Engineering, Inc., as appointed Notified Body, has issued this EU-Type Examination Certificate in accordance with Annex III Module B. The product described appears to be in conformity with the essential requirements Article 3.1(a), 3.1(b), and 3.2 of RED 2014/53/EU. This certificate is only valid in conjunction with the related Evaluation Report. This certificate is valid up to (1) the date of cessation of presumption of conformity of any of the superseded standards which were used for testing this product and assessed by Notified Body or (2) the date of modifications to the approved type that may affect the conformity of the apparatus with the essential requirements of this Directive or the conditions for validity of that certificate, whichever comes first.

TIMCO ENGINEERING, INC.	This Certificate is issued under the provision that TIMCO Engineering Inc. nor its subsidiary
P.O. BOX 370	companies accept any liability concerning the contents of this document other than forced by
NEWBERRY, FL 32669	law. Reproduction of the Certificate (with Annex) in full is allowed. Reproduction of parts of
www.timcoengr.com	this certificate may only be allowed by written permission of TIMCO Engineering, Inc.



EU – TYPE EXAMINATION CERTIFICATE ANNEX 1 TCF-455CC19

Date: March 5, 2019

PRODUCT SPECIFICATIONS

I RODUCT DI LOITIONI	110	
Intended Use / Category :	Ì	BT
RF output power :	S	9.96 dBm EIRP
Frequency range (MHz) :	3	2402-2480 MHz
Modulation :	3	GFSK/π/4-DQPSK/8-DPSK
Antenna type :	Ì	PIFA 2.5dBi
	X	
Intended Use / Category :	3	BLE
RF output power :	S	7.31 dBm EIRP
Frequency range (MHz) :		2402-2480 MHz
Modulation :	.V	GFSK
Antenna type :	S	PIFA 2.5dBi
	S	
Intended Use / Category :	S	2.4G Wi-Fi
RF output power :	S	17.97 dBm EIRP
Frequency range (MHz) :	Ś	2412-2472 MHz
Modulation :	Ì	DSSS/OFDM
Antenna type :	S	PIFA 2.5dBi

According to the Technical Documentation compiled by the Manufacturer, this radio equipment was assessed for compliance with the following standards, which were applied in full:

ESSENTIAL REQUIREMENTS ASSESSED

Aspects	Standard Number
Radio	EN 300 328 V2.1.1
EMC	EN 301 489-1 V2.2.0
	EN 301 489-17 V3.2.0
	EN 55032:2015
	EN 55035:2017
EMF	EN 62311:2008
	EN 50663:2017
Safety	EN 60950-1:2006+A11:2009+A1:2010+A12:2011+A2:2013

LIST OF DOCUMENTS REVIEWED

Item	Exhibit Description	
1.	Copy of the Declaration of Conformity	N
2.	Agent/Representative authorization letter from Manufacturer (if application is filed by someone other than Manufacturer)	
3.	Attestation letter for compliance with Article 10(2)	
4.	Attestation letter and/or exhibits for compliance with Article 10(10) (i.e. info on packaging completed with users instructions)	
5.	A general description of the radio equipment (e.g. Operational Description)	N

Page 2 of 3

Item	Exhibit Descripti	on I	$M(a \times a \times a)$		
6.	Photographs or illu	strations showing external	features, marking and inte	rnal layout 💦 💦	
7.	RED Annex VI Po requirements	int 8 - Versions of softwar	e or firmware affecting co	npliance with essential	Ø
8.	User information a	and installation instructions	i		Ø
9.	Conceptual design and manufacturing drawings and schemes of components, sub-assemblies, circuits and other relevant similar elements				
10.	Descriptions and explanations necessary for the understanding of those drawings and schemes and the operation of the radio equipment				
11.					R
12.	Where the conformity assessment module in Annex III has been applied, copy of the EU-type examination certificate and its annexes as delivered by the notified body involved				Ø
13.	Results of design calculations made, examinations carried out, and other relevant similar elements				
14.	Test reports	Item:	Report No.:	Issued Date:	R
		RF BT	I18D00222-SRD01	February 1, 2019	
		RF BLE	I18D00222-SRD02	February 1, 2019	
		RF Wi-Fi 2.4G	I18D00222-SRD03	February 1, 2019	
		EMC	I18D00222-EMC01	February 22, 2019	
		RF Safety	I18D00222-SAR01	February 26, 2019	
		Electrical Safety	I18D00222-SAF01	January 28, 2019	



EU-TYPE EXAMINATION (MODULE B) CERTIFICATE

Radio Equipment Directive (RED) 2014/53/EU

PHOENIX TESTLAB

Notified Body Number 0700

Recognised by

BNetzA-bS-02/51-55

This is to certify that:

PHOENIX TESTLAB did undertake the relevant type examination procedures for the radio equipment identified below which was found to be in compliance with the essential requirements of Radio Equipment Directive (RED) 2014/53/EU subject to any conditions in the annex attached hereto.

Certificate No.	18-211789a	
Manufacturer	Shanghai Sunmi Technology Co.,Ltd.	
Address	Room 505, KIC Plaza, No.388 Song Hu Road Yang Pu District, Shanghai, China	
Product Description	Wireless data POS System; with GSM, WCDMA, LTE, Bluetooth, WIFI, Non-specific SRD, NFC and GPS	
Brand Name / Model Name	SUNMI / T5921	
The radio equipment meets the following esse	ential requirements	
Article 3.1 a): Health and Safety	Conform	
Article 3.1 b): Electromagnetic Compatibility	Conform	
Article 3.2: Effective and Efficient Use of Radio Sp	pectrum Conform	
Additional Essential Requirements:	Not applicable	

Date of issue


2018-08-01

Expiry date:

2023-07-31

This certificate remains valid unless cancelled or revoked, provided the conditions in the attached annex are complied with. The conditions for the validity of this certificate are listed in the Annex.

This version of the certificate replaces the certificate 18-211789, which is hereby withdrawn.



The attached Annex forms part of this certificate. This certificate consists of 5 pages.

Annex

Technical description	
Frequency Range	GSM 850/900/1800/1900 MHz UTRA FDD Band I/VIII E-UTRA FDD Band 1/3/7/20 E-UTRA TDD Band 38/40 Bluetooth: 2402 - 2480 MHz 2.4G WiFi(HT20): 2412 - 2472 MHz 2.4G WiFi(HT20): 2422 - 2462 MHz 5G WiFi(HT40): 2422 - 2462 MHz 5G WiFi(HT40): 5180 - 5240 MHz 5G WiFi(HT40): 5190 - 5230 MHz Non-specific SRD: 5745 - 5825 MHz NFC:13.56 MHz GPS: 1575.42 MHz(Rx)
Transmit Power	Max. 2W/Max. 1W UTRA FDD: 24 dBm E-UTRA FDD/TDD: 23 dBm Bluetooth: 7.5 dBm EIRP 2.4G WiFi: 18.1 dBm EIRP 5G WiFi: 11.1 dBm EIRP Non-Specific SRD: 12.10 dBm EIRP NFC: -15.20 dBµA/m at 10m
Hardware Version	QP1659_MB_PCB_V3
Software Version	zqp1659_V013_180601_sunmi
System Components	
Optional Components	
Adapter 1 (EU)	TPA-46050200VU Input:100 - 240V, 50/60Hz, 0.3A; Output: 5V/2A (Shenzhen TianYin Electronics Co.,Ltd.)
Adapter 2 (UK)	TPA-05A050200BU01 Input:100 - 240V, 50/60Hz, 0.3A; Output: 5V/2A (Shenzhen TianYin Electronics Co.,Ltd.)



Approval documentation

External / Internal Photos	Provided, 5 pages / 21 pages
User Manual	Provided, 2 pages
Block Diagram	Provided, 1 page
Circuit Diagram	Provided, 1 page / 35 pages
Operational Description	OPERATIONAL DESCRIPTION, 6 pages
PCB Layout	Provided, 2 pages / 22 pages
Parts Placement	Provided, 1 page /11 pages
Parts List	Provided, 1 page / 14 pages
EU Declaration of Conformity	4 pages, July 24, 2018
Explanation of compliance Article 10(2) and Article 10(10)	Description in the User Manual
Further Documents	Risk Assessment, 3 pages, July 24, 2018



PHOENIX TESTLAB GmbH Königswinkel 10 D-32825 Blomberg, Germany www.phoenix-testlab.de

Page 3 of 5

Applied Standards and Test Reports

Specification	Laboratory	Test Report Number / Version
EN 60950-1:2006+A11:2009+ A1:2010+A12:2011+A2:2013	Shenzhen BALUN Technology Co.,Ltd.	BL-EC1860357-101 Rev.02
EN 50566:2017 EN 62209-2:2010 EN 62479:2010	Shanghai Tejet Communications Technology Co., Ltd Testing Center	2018SAR220
Draft ETSI EN 301 489-1 V2.2.0 Final draft ETSI EN 301 489-3 V2.1.1 Draft ETSI EN 301 489-17 V3.2.0 Draft ETSI EN 301 489-19 V2.1.0 Draft ETSI EN 301 489-52 V1.1.0 EN 55032: 2015	Shanghai Tejet Communications Technology Co., Ltd Testing Center	2018EMC221
ETSI EN 301 511 V12.5.1	Shanghai Tejet Communications Technology Co., Ltd Testing Center	2018FTA223
ETSI EN 301 511 V12.5.1 ETSI EN 301 908-1 V11.1.1	Shanghai Tejet Communications Technology Co., Ltd Testing Center	2018RSE222
ETSI EN 301 908-2 V11.1.2	Shanghai Tejet Communications Technology Co., Ltd Testing Center	2018FTA224
ETSI EN 301 908-13 V11.1.2	Shanghai Tejet Communications Technology Co., Ltd Testing Center	2018FTA225
ETSI EN 300 328 V2.1.1	Shenzhen BALUN Technology Co.,Ltd.	BL-EC1860357-601 BL-EC1860357-602 Rev.02
ETSI EN 301 893 V2.1.1	Shenzhen BALUN Technology Co.,Ltd.	BL-EC1860357-603 Rev.02
ETSI EN 300 330 V2.1.1	Shenzhen BALUN Technology Co.,Ltd.	BL-EC1860357-401
Final draft ETSI EN 300 440 V2.2.1	Shenzhen BALUN Technology Co.,Ltd.	BL-EC1860357-604
ETSI EN 303 413 V1.1.1	Shenzhen BALUN Technology Co.,Ltd.	BL-EC1860357-605



Phone +49(0)5235-9500-24 Fax +49(0)5235-9500-28 notifiedbody@phoenix-testlab.de

Limitations / Restrictions

- This device also contains frequency bands that are not operational in EU member states. Only the frequency bands used in European Union have been assessed for this Certificate.
- Operating Temperature range is -10 +45 degree Celsius.

Notes

4.

1. This certificate will not be valid if the manufacturer makes any changes or modifications to the approved equipment, which have not been notified to, and agreed with PHOENIX TESTLAB.

2. Should the specified regulations or standards be amended during the validity of this certificate, the product(s) is/are to be re-approved prior to it/them being placed on the market.

3. The manufacturer shall take all measures necessary so that the manufacturing process and its monitoring ensure conformity of the manufactured radio equipment with the approved type described in the EU-type examination certificate and with the requirements of Directive 2014/53/EU that apply to it.

The manufacturer shall affix the CE marking to each item of radio equipment that is in conformity with the type described in the EU-type examination certificate and satisfies the applicable requirements of the Directive.

5. The manufacturer shall draw up a written EU declaration of conformity for each radio equipment type and keep it at the disposal of the national authorities for 10 years after the radio equipment has been placed on the market. The EU declaration of conformity shall identify the radio equipment type for which it has been drawn up. A copy of the EU declaration of conformity shall be made available to the relevant authorities upon request.



Notified Body EU Type Examination Certificate

Manufacturer company name: Manufacturer address:

Description of the radio equipment: Trade name/brand name: Model/type indication: Software version: Hardware version: Frequency bands of operation: Shanghai Sunmi Technology Co., Ltd. Room 505, KIC Plaza, No. 388 Song Hu Road, Yang Pu District, Shanghai, China POS System SUNMI L1521, L1522, L1523 MS64FF_EQ000_2EE0.D4102BE.4B5EF86_180629_100_V01_T23 741W V1.0 718 MHz to 748 MHz; 832 MHz to 862 MHz 880 MHz to 748 MHz; 832 MHz to 862 MHz 1920 MHz to 915 MHz; 1710 MHz to 1785 MHz 1920 MHz to 1980 MHz; 2300 MHz to 2400 MHz 2500 MHz to 2570 MHz; 2402 MHz to 2480 MHz 2412 MHz to 2472 MHz; 5180 MHz to 5240 MHz 5745 MHz to 5825 MHz

TD reference: ACB project number: Certificate number: L1521, L1522, L1523 ATCB023157 ATCB023157, issue 1

ACB, Inc. is designated as a Notified Body under the U.S.-EU Mutual Recognition Agreement for Radio Equipment Directive 2014/53/EU

ACB, Inc. Notified Body Number 1588

6731 Whittier Avenue, Suite C110 McLean, VA 22101, USA

In the opinion of ACB, Inc., the examination of the technical documentation as drawn up by the manufacturer demonstrates that the essential requirements of Article 3.1a, Article 3.1b and Article 3.2, of Radio Equipment Directive 2014/53/EU have been met. The conformity assessment on the radio equipment listed above and as described in Annex 1 to this EU-type examination certificate has been carried out in accordance with Annex III, Module B, of Radio Equipment Directive 2014/53/EU. This EU-type examination certificate relates only to the documents as provided to ACB, Inc. A list of documentation forming the basis for the EU-type examination is provided in

Annex 2 to this EU-type examination certificate.

Notified Body: Hans Chang

21 September 2018 Date





The radio equipment as described and documented in the technical documentation as drawn up by the manufacturer is a POS system.

It supports GPRS and EGPRS/EDGE in the E-GSM 900 MHz and DCS 1800 MHz bands.

It supports UMTS technology in the 900 MHz Band VIII and 2100 MHz Band I.

It supports LTE technology in the 700 MHz Band 28B, 800 MHz Band 20, 900 MHz Band 8, 1800 MHz Band 3, 2100 MHz Band 1, 2300 MHz Band 40, 2600 MHz Band 7 and Band 38.

It supports IEEE 802.11a/b/g/n (HT20 & HT40) Wireless LAN technology in the 2.4 GHz and 5 GHz bands. It supports Bluetooth Wireless PAN technology in the 2.4 GHz band with EDR and BLE.

This radio equipment also supports operation in frequency bands which are not available for use in Member States of the European Union and EFTA countries and which have not been included in this conformity assessment. The conformity assessment of this radio equipment is limited to those frequency bands of operation which are available for use in one or more Member States of the European Union and EFTA countries as detailed below.

Details of operation:

Description of service: Transmit frequency: Receive frequency: Modulation: Power class: Transmit power: Transmit power:

Description of service: Transmit frequency: Receive frequency: Modulation: Power class: Transmit power: Transmit power: E-GSM 900 MHz 880 MHz to 915 MHz 925 MHz to 960 MHz GMSK, 8PSK Class 4 (GMSK), Class E2 (8PSK) 30.5 dBm, conducted (GPRS/GMSK) 26.0 dBm, conducted (EGPRS/8PSK)

DCS 1800 MHz 1710 MHz to 1785 MHz 1805 MHz to 1880 MHz GMSK, 8PSK Class 1 (GMSK), Class E2 (8PSK) 28.1 dBm, conducted (GPRS/GMSK) 25.5 dBm, conducted (EGPRS/8PSK)





Description of service: Transmit frequency: Receive frequency: Modulation: Power class Transmit power:

Description of service: Transmit frequency: Receive frequency: Modulation: Power class Transmit power:

Description of service: Transmit frequency: Receive frequency: Modulation: Power class: Transmit power:

Description of service: Transmit frequency: Receive frequency: Modulation: Power class: Transmit power:

Description of service: Transmit frequency: Receive frequency: Modulation: Power class: Transmit power:

Description of service: Transmit frequency: Receive frequency: Modulation: Power class: Transmit power:

Description of service: Transmit frequency: Receive frequency: Modulation: Power class: Transmit power:



UMTS 900 MHz Band VIII 880 MHz to 915 MHz 925 MHz to 960 MHz BPSK, QPSK Class 3 22.7 dBm, conducted

UMTS 2100 MHz Band I 1920 MHz to 1980 MHz 2110 MHz to 2170 MHz BPSK, QPSK Class 3 21.2 dBm, conducted

E-UTRA LTE Band 1 1920 MHz to 1980 MHz 2110 MHz to 2170 MHz QPSK, 16QAM Class 3 22.9 dBm, conducted

E-UTRA LTE Band 3 1710 MHz to 1785 MHz 1805 MHz to 1880 MHz QPSK, 16QAM Class 3 22.9 dBm, conducted

E-UTRA LTE Band 7 2500 MHz to 2570 MHz 2620 MHz to 2690 MHz QPSK, 16QAM Class 3 22.7 dBm, conducted

E-UTRA LTE Band 8 880 MHz to 915 MHz 925 MHz to 960 MHz QPSK, 16QAM Class 3 22.7 dBm, conducted

E-UTRA LTE Band 20 832 MHz to 862 MHz 791 MHz to 821 MHz QPSK, 16QAM Class 3 23.5 dBm, conducted



Description of service: Transmit frequency: Receive frequency: Modulation: Power class: Transmit power:

Description of service: Transmit frequency: Receive frequency: Modulation: Power class: Transmit power:

Description of service: Transmit frequency: Receive frequency: Modulation: Power class: Transmit power:

Description of service: Transmit frequency: Receive frequency: Modulation: Transmit power:

Description of service: Transmit frequency: Receive frequency: Modulation: Transmit power: E-UTRA LTE Band 28 718 MHz to 748 MHz 773 MHz to 803 MHz QPSK, 16QAM Class 3 23.8 dBm, conducted

E-UTRA LTE Band 38 2570 MHz to 2620 MHz 2570 MHz to 2620 MHz QPSK, 16QAM Class 3 23.3 dBm, conducted

E-UTRA LTE Band 40 2300 MHz to 2400 MHz 2300 MHz to 2400 MHz QPSK, 16QAM Class 3 22.7 dBm, conducted

Bluetooth Basic Rate + EDR 2402 MHz to 2480 MHz 2402 MHz to 2480 MHz GFSK, $\pi/4$ DQPSK, 8DPSK 4.3 dBm, e.i.r.p.

Bluetooth Low Energy (BLE) 2402 MHz to 2480 MHz 2402 MHz to 2480 MHz GFSK 0.4 dBm, e.i.r.p.





Description of service: Transmit frequency:

Receive frequency:

Modulation: Transmit power:

Description of service: Transmit frequency:

Receive frequency:

Modulation: Transmit power:

Description of service: Transmit frequency:

Receive frequency:

Modulation: Transmit power: IEEE 802.11b/g/n WLAN 2412 MHz to 2472 MHz (HT20) 2422 MHz to 2462 MHz (HT40) 2412 MHz to 2472 MHz (HT40) 2422 MHz to 2462 MHz (HT40) DSSS, OFDM 12.1 dBm, e.i.r.p.

IEEE 802.11a/n WLAN 5180 MHz to 5240 MHz (HT20) 5190 MHz to 5230 MHz (HT40) 5180 MHz to 5240 MHz (HT20) 5190 MHz to 5230 MHz (HT40) OFDM 7.4 dBm, e.i.r.p.

IEEE 802.11a/n WLAN 5745 MHz to 5825 MHz (HT20) 2755 MHz to 5795 MHz (HT40) 2412 MHz to 2472 MHz (HT20) 2422 MHz to 2462 MHz (HT40) OFDM 12.9 dBm, e.i.r.p.





Yest report: EMC Radio (GSM) Radio (WCDMA) Radio (LTE) Radio (BT-EDR) Radio (BLE) Radio (WLAN 2.4 GHz) Radio (WLAN 5.2 GHz) Radio (WLAN 5.8 GHz) RF safety Product safety	Report number: 118D00129-EMC01 118D00129-RFA01 118D00129-RFA02 118D00129-RFA03 118D00129-SRD01 118D00129-SRD02 118D00129-SRD04 NL-SZ1870512-601 118D00129-SAR01 118D00129-SAF01	Dated: 18 September 2018 19 September 2018 19 September 2018 31 August 2018 12 September 2018 12 September 2018 18 September 2018 18 September 2018 19 September 2018 11 September 2018
Technical documentation provided: Block diagram Internal photographs Parts list/bill of materials Test reports EU declaration of conformity tandards used to demonstrate confor	Circuit diagram/schematics Label drawing/location PCB layout diagrams Test setup photographs mity with the essential requirements of Radio	External photographs Operational description Risk assessment User manual
Radio Spectrum (Article 3.2):	EN 301 511 V12.5.1 EN 301 908-2 V11.1.2 EN 300 328 V2.1.1 EN 300 440 V2.2.1	EN 301 908-1 V11.1.1 EN 301 908-13 V11.1.2 EN 301 893 V2.1.1
EMC (Article 3.1b):	EN 301 489-1 V2.2.0 EN 301 489-52 V1.1.0 EN 55035:2017	EN 301 489-17 V3.2.0 EN 55032: 2015
RF safety (Article 3.1a):	EN 62311: 2008	
Product safety (Article 3.1a):	EN 60950-1: 2006 + A11: 2009 + A1: 201	0 + A12: 2011 + A2: 2013





4 Additional information:

This is a Class 2 device.

<u>Radio Equipment Directive 2014/53/EU, Article 10.4</u>: Manufacturers shall keep the technical documentation and the EU declaration of conformity for 10 years after the radio equipment has been placed on the market.

<u>Radio Equipment Directive 2014/53/EU, Article 10.6</u>: Manufacturers shall ensure that radio equipment which they have placed on the market bears a type, batch or serial number or other element allowing its identification, or, where the size or nature of the radio equipment does not allow it, that the required information is provided on the packaging, or in a document accompanying the radio equipment.

<u>Radio Equipment Directive 2014/53/EU, Article 10.7</u>: Manufacturers shall indicate on the radio equipment their name, registered trade name or registered trade mark and the postal address at which they can be contacted or, where the size or nature of radio equipment does not allow it, on its packaging, or in a document accompanying the radio equipment. The address shall indicate a single point at which the manufacturer can be contacted. The contact details shall be in a language easily understood by end-users and market surveillance authorities.

<u>Radio Equipment Directive 2014/53/EU, Article 10.8</u>: Manufacturers shall ensure that the radio equipment is accompanied by instructions and safety information in a language which can be easily understood by consumers and other end-users, as determined by the Member State concerned. Instructions shall include the information required to use radio equipment in accordance with its intended use. Such information shall include, where applicable, a description of accessories and components, including software, which allow the radio equipment to operate as intended. Such instructions and safety information, as well as any labelling, shall be clear, understandable and intelligible.

The following information shall also be included in the case of radio equipment intentionally emitting radio waves: (a) frequency band(s) in which the radio equipment operates; (b) maximum radio-frequency power transmitted in the frequency band(s) in which the radio equipment operates.

<u>Radio Equipment Directive 2014/53/EU, Article 10.9</u>: Manufacturers shall ensure that each item of radio equipment is accompanied by a copy of the EU declaration of conformity or by a simplified EU declaration of conformity. Where a simplified EU declaration of conformity is provided, it shall contain the exact internet address where the full text of the EU declaration of conformity can be obtained.

<u>Radio Equipment Directive 2014/53/EU, Article 10.10</u>: In cases of restrictions on putting into service or of requirements for authorization of use, information available on the packaging shall allow the identification of the Member States or the geographical area within a Member State where restrictions on putting into service or requirements for authorization of use exist. Such information shall be completed in the instructions accompanying the radio equipment.

<u>Radio Equipment Directive 2014/53/EU, Article 19.2</u>: On account of the nature of radio equipment, the height of the CE marking affixed to radio equipment may be lower than 5 mm, provided that it remains visible and legible.

<u>Radio Equipment Directive 2014/53/EU, Article 20.1</u>: The CE marking shall be affixed visibly, legibly and indelibly to the radio equipment or to its data plate, unless that is not possible or not warranted on account of the nature of radio equipment. The CE marking shall also be affixed visibly and legibly to the packaging.



СС ЕUTYPE201453-170425V3

<u>Radio Equipment Directive 2014/53/EU</u>, Annex III, Module B.7: The manufacturer shall inform the notified body that holds the technical documentation relating to the EU-type examination certificate of all modifications to the approved type that may affect the conformity of the radio equipment with the essential requirements of this Directive or the conditions for validity of that certificate. Such modifications shall require additional approval in the form of an addition to the original EU-type examination certificate.

This review includes draft standards, deviations from the standards and technical justification for compliance.

In accordance with Notified Body guidance; if there are no changes, a Notified Body EU type examination certificate has a validity of 10 years from the date of issue.

5 Contact information:

For contact with ACB or questions regarding this EU-type examination certificate:Web:www.acbcert.comhttp://acbcert.com/contactTel.: (+1) 703 847 4700







EU-TYPE EXAMINATION (MODULE B) CERTIFICATE

Radio Equipment Directive (RED) 2014/53/EU

PHOENIX TESTLAB

Notified Body Number 0700

Recognised by

BNetzA-bS-02/51-55

This is to certify that:

PHOENIX TESTLAB did undertake the relevant type examination procedures for the radio equipment identified below which was found to be in compliance with the essential requirements of Radio Equipment Directive (RED) 2014/53/EU subject to any conditions in the annex attached hereto.

Certificate No.	18-211611	
Manufacturer	Shanghai Sunmi Technology Co.,Ltd.	
Address	Room 505, KIC Plaza, No.388 Song Hu Road Yang Pu District, Shanghai, China	
Product Description	Handheld Wireless Terminal; with GSM, WCDMA, LTE, Bluetooth, WIFI, Non-specific SRD, NFC and GPS	
Brand Name / Model Name	SUNMI / T8900, T8901	
The radio equipment meets the following essential requirements		
Article 3.1 a): Health and Safety	Conform	
Article 3.1 b): Electromagnetic Compatibility	Conform	
Article 3.2: Effective and Efficient Use of Radio S	pectrum Conform	
Additional Essential Requirements:	Not applicable	

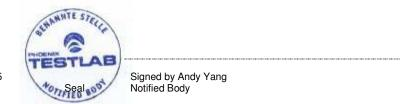
Date of issue

2018-07-19

Expiry date:

2023-07-18

This certificate remains valid unless cancelled or revoked, provided the conditions in the attached annex are complied with. The conditions for the validity of this certificate are listed in the Annex.



The attached Annex forms part of this certificate. This certificate consists of 5 pages.

Phone +49(0)5235-9500-24 Fax +49(0)5235-9500-28 notifiedbody@phoenix-testlab.de

Annex

Technical description		
Frequency Range	GSM 850/900/1800/1900 MHz UTRA FDD Band I/VIII E-UTRA FDD Band 1/3/7/20 E-UTRA FDD Band 38/40 Bluetooth: 2402 - 2480 MHz 2.4G WiFi(HT20): 2412 - 2472 MHz 2.4G WiFi(HT40): 2422 - 2462 MHz 5G WiFi(HT40): 5180 - 5320 MHz , 5500-5700MHz 5G WiFi(HT40): 5190 - 5310 MHz, 5510-5670MHz Non-specific SRD: 5745 - 5825 MHz NFC:13.56 MHz GPS: 1575.42 MHz(Rx)	
Transmit Power	Max. 2W/Max. 1W UTRA FDD: 24 dBm E-UTRA FDD/TDD: 23 dBm Bluetooth: 9.43 dBm EIRP 2.4G WiFi: 14.02 dBm EIRP 5G WiFi(5150-5350MHz): 9.863 dBm EIRP 5G WiFi(5500-5700MHz): 10.104 dBm EIRP Non-Specific SRD: 9.09 dBm EIRP NFC: 6.994 dBµA/m at 10m	
Hardware Version	2DD021_V2.01	
Software Version	L2_V1.7_20180423	
System Components		
Battery	JKFX, 3.8V/5000mAh (Jiade Energy Technology (Zhuhai) Co., Ltd.)	
Optional Components		
Adapter	TPA-10D050200VU01 Input:100 - 240V, 50/60Hz, 0.3A; Output: 5V/2A (Shenzhen TianYin Electronics Co.,Ltd.)	
USB Cable	3.2.23.0026	



Approval documentation

External / Internal Photos	Provided, 5 pages / 6 pages
User Manual	Product Description, 2 pages
Block Diagram	Provided, 1 page
Circuit Diagram	Provided, 33 pages
Operational Description	OPERATIONAL DESCRIPTION, 2 pages
PCB Layout	Provided, 2 pages
Parts Placement	Provided, 2 pages
Parts List	Provided, 15 pages
EU Declaration of Conformity	2 pages, July 4, 2018
Explanation of compliance Article 10(2) and Article 10(10)	Description in the User Manual
Further Documents	Risk Assessment, 1 page, July 6, 2018 Product Change Description, 1 page, June 26, 2018



Applied Standards and Test Reports

Specification	Laboratory	Test Report Number / Version
EN 60950-1:2006+A11:2009+ A1:2010+A12:2011+A2:2013	East China Institute of Telecommunications	I18D00086-SAF01 Rev.01
EN 50332-2:2013	East China Institute of Telecommunications	I18D00086-ACO01
EN 62471:2008	UL RTP	13CA51589
EN 50566:2017 EN 62209-2:2010	Shenzhen BALUN Technology Co.,Ltd.	BL-SZ1850442-701 Rev.02
EN 50566:2017 EN 62209-2:2010 EN 50663:2017	East China Institute of Telecommunications	I18D00086-SAR01
Draft ETSI EN 301 489-1 V2.2.0 Final draft ETSI EN 301 489-3 V2.1.1	East China Institute of Telecommunications	I18D00086-EMC01
Draft ETSI EN 301 489-17 V3.2.0 Draft ETSI EN 301 489-19 V2.1.0 Draft ETSI EN 301 489-52 V1.1.0 EN 55032: 2015 EN 55035: 2017		
ETSI EN 301 511 V12.5.1	East China Institute of Telecommunications	I18D00086-RFA01
ETSI EN 301 908-1 V11.1.1 ETSI EN 301 908-2 V11.1.2	East China Institute of Telecommunications	118D00086-RFA02
ETSI EN 301 908-1 V11.1.1 ETSI EN 301 908-13 V11.1.2	East China Institute of Telecommunications	118D00086-RFA03
ETSI EN 300 328 V2.1.1	East China Institute of Telecommunications	I18D00086-SRD01 I18D00086-SRD02 I18D00086-SRD03
ETSI EN 301 893 V2.1.1	East China Institute of Telecommunications Shenzhen BALUN Technology Co.,Ltd.	I18D00086-SRD05 Rev.01 BL-SZ186369-601 Rev.02
ETSI EN 300 330 V2.1.1	East China Institute of Telecommunications	I18D00086-EMC04
Final draft ETSI EN 300 440 V2.2.1	Shenzhen BALUN Technology Co.,Ltd.	BL-SZ1850442-601 Rev.02
ETSI EN 303 413 V1.1.1	East China Institute of Telecommunications	I18D00086-SRD04



Limitations / Restrictions

- This device also contains frequency bands that are not operational in EU member states. Only the frequency bands used in European Union have been assessed for this Certificate.
- Operating Temperature range is 0 +35 degree Celsius.
- Body SAR Separation distance is 5mm.

Notes

4.

1. This certificate will not be valid if the manufacturer makes any changes or modifications to the approved equipment, which have not been notified to, and agreed with PHOENIX TESTLAB.

2. Should the specified regulations or standards be amended during the validity of this certificate, the product(s) is/are to be re-approved prior to it/them being placed on the market.

3. The manufacturer shall take all measures necessary so that the manufacturing process and its monitoring ensure conformity of the manufactured radio equipment with the approved type described in the EU-type examination certificate and with the requirements of Directive 2014/53/EU that apply to it.

The manufacturer shall affix the CE marking to each item of radio equipment that is in conformity with the type described in the EU-type examination certificate and satisfies the applicable requirements of the Directive.

5. The manufacturer shall draw up a written EU declaration of conformity for each radio equipment type and keep it at the disposal of the national authorities for 10 years after the radio equipment has been placed on the market. The EU declaration of conformity shall identify the radio equipment type for which it has been drawn up. A copy of the EU declaration of conformity shall be made available to the relevant authorities upon request.





EU-TYPE EXAMINATION (MODULE B) CERTIFICATE

Radio Equipment Directive (RED) 2014/53/EU

PHOENIX TESTLAB

Notified Body Number 0700

Recognised by

BNetzA-bS-02/51-55

This is to certify that:

PHOENIX TESTLAB did undertake the relevant type examination procedures for the radio equipment identified below which was found to be in compliance with the essential requirements of Radio Equipment Directive (RED) 2014/53/EU subject to any conditions in the annex attached hereto.

Certificate No.	18-211611	
Manufacturer	Shanghai Sunmi Technology Co.,Ltd.	
Address	Room 505, KIC Plaza, No.388 Song Hu Road Yang Pu District, Shanghai, China	
Product Description	Handheld Wireless Terminal; with GSM, WCDMA, LTE, Bluetooth, WIFI, Non-specific SRD, NFC and GPS	
Brand Name / Model Name	SUNMI / T8900, T8901	
The radio equipment meets the following essential requirements		
Article 3.1 a): Health and Safety	Conform	
Article 3.1 b): Electromagnetic Compatibility	Conform	
Article 3.2: Effective and Efficient Use of Radio S	pectrum Conform	
Additional Essential Requirements:	Not applicable	


Date of issue

2018-07-19

Expiry date:

2023-07-18

This certificate remains valid unless cancelled or revoked, provided the conditions in the attached annex are complied with. The conditions for the validity of this certificate are listed in the Annex.



The attached Annex forms part of this certificate. This certificate consists of 5 pages.

Phone +49(0)5235-9500-24 Fax +49(0)5235-9500-28 notifiedbody@phoenix-testlab.de

Annex

Technical description		
Frequency Range	GSM 850/900/1800/1900 MHz UTRA FDD Band I/VIII E-UTRA FDD Band 1/3/7/20 E-UTRA FDD Band 38/40 Bluetooth: 2402 - 2480 MHz 2.4G WiFi(HT20): 2412 - 2472 MHz 2.4G WiFi(HT40): 2422 - 2462 MHz 5G WiFi(HT40): 5180 - 5320 MHz , 5500-5700MHz 5G WiFi(HT40): 5190 - 5310 MHz, 5510-5670MHz Non-specific SRD: 5745 - 5825 MHz NFC:13.56 MHz GPS: 1575.42 MHz(Rx)	
Transmit Power	Max. 2W/Max. 1W UTRA FDD: 24 dBm E-UTRA FDD/TDD: 23 dBm Bluetooth: 9.43 dBm EIRP 2.4G WiFi: 14.02 dBm EIRP 5G WiFi(5150-5350MHz): 9.863 dBm EIRP 5G WiFi(5500-5700MHz): 10.104 dBm EIRP Non-Specific SRD: 9.09 dBm EIRP NFC: 6.994 dBµA/m at 10m	
Hardware Version	2DD021_V2.01	
Software Version	L2_V1.7_20180423	
System Components		
Battery	JKFX, 3.8V/5000mAh (Jiade Energy Technology (Zhuhai) Co., Ltd.)	
Optional Components		
Adapter	TPA-10D050200VU01 Input:100 - 240V, 50/60Hz, 0.3A; Output: 5V/2A (Shenzhen TianYin Electronics Co.,Ltd.)	
USB Cable	3.2.23.0026	



Approval documentation

External / Internal Photos	Provided, 5 pages / 6 pages
User Manual	Product Description, 2 pages
Block Diagram	Provided, 1 page
Circuit Diagram	Provided, 33 pages
Operational Description	OPERATIONAL DESCRIPTION, 2 pages
PCB Layout	Provided, 2 pages
Parts Placement	Provided, 2 pages
Parts List	Provided, 15 pages
EU Declaration of Conformity	2 pages, July 4, 2018
Explanation of compliance Article 10(2) and Article 10(10)	Description in the User Manual
Further Documents	Risk Assessment, 1 page, July 6, 2018 Product Change Description, 1 page, June 26, 2018



Applied Standards and Test Reports

Specification	Laboratory	Test Report Number / Version
EN 60950-1:2006+A11:2009+ A1:2010+A12:2011+A2:2013	East China Institute of Telecommunications	I18D00086-SAF01 Rev.01
EN 50332-2:2013	East China Institute of Telecommunications	I18D00086-ACO01
EN 62471:2008	UL RTP	13CA51589
EN 50566:2017 EN 62209-2:2010	Shenzhen BALUN Technology Co.,Ltd.	BL-SZ1850442-701 Rev.02
EN 50566:2017 EN 62209-2:2010 EN 50663:2017	East China Institute of Telecommunications	I18D00086-SAR01
Draft ETSI EN 301 489-1 V2.2.0 Final draft ETSI EN 301 489-3 V2.1.1	East China Institute of Telecommunications	I18D00086-EMC01
Draft ETSI EN 301 489-17 V3.2.0 Draft ETSI EN 301 489-19 V2.1.0 Draft ETSI EN 301 489-52 V1.1.0 EN 55032: 2015 EN 55035: 2017		
ETSI EN 301 511 V12.5.1	East China Institute of Telecommunications	I18D00086-RFA01
ETSI EN 301 908-1 V11.1.1 ETSI EN 301 908-2 V11.1.2	East China Institute of Telecommunications	118D00086-RFA02
ETSI EN 301 908-1 V11.1.1 ETSI EN 301 908-13 V11.1.2	East China Institute of Telecommunications	118D00086-RFA03
ETSI EN 300 328 V2.1.1	East China Institute of Telecommunications	I18D00086-SRD01 I18D00086-SRD02 I18D00086-SRD03
ETSI EN 301 893 V2.1.1	East China Institute of Telecommunications Shenzhen BALUN Technology Co.,Ltd.	I18D00086-SRD05 Rev.01 BL-SZ186369-601 Rev.02
ETSI EN 300 330 V2.1.1	East China Institute of Telecommunications	I18D00086-EMC04
Final draft ETSI EN 300 440 V2.2.1	Shenzhen BALUN Technology Co.,Ltd.	BL-SZ1850442-601 Rev.02
ETSI EN 303 413 V1.1.1	East China Institute of Telecommunications	I18D00086-SRD04



Limitations / Restrictions

- This device also contains frequency bands that are not operational in EU member states. Only the frequency bands used in European Union have been assessed for this Certificate.
- Operating Temperature range is 0 +35 degree Celsius.
- Body SAR Separation distance is 5mm.

Notes

4.

1. This certificate will not be valid if the manufacturer makes any changes or modifications to the approved equipment, which have not been notified to, and agreed with PHOENIX TESTLAB.

2. Should the specified regulations or standards be amended during the validity of this certificate, the product(s) is/are to be re-approved prior to it/them being placed on the market.

3. The manufacturer shall take all measures necessary so that the manufacturing process and its monitoring ensure conformity of the manufactured radio equipment with the approved type described in the EU-type examination certificate and with the requirements of Directive 2014/53/EU that apply to it.

The manufacturer shall affix the CE marking to each item of radio equipment that is in conformity with the type described in the EU-type examination certificate and satisfies the applicable requirements of the Directive.

5. The manufacturer shall draw up a written EU declaration of conformity for each radio equipment type and keep it at the disposal of the national authorities for 10 years after the radio equipment has been placed on the market. The EU declaration of conformity shall identify the radio equipment type for which it has been drawn up. A copy of the EU declaration of conformity shall be made available to the relevant authorities upon request.





EU-TYPE EXAMINATION (MODULE B) CERTIFICATE

Radio Equipment Directive (RED) 2014/53/EU

PHOENIX TESTLAB

Notified Body Number 0700

Bundesnetzagentur Recognised by

BNetzA-bS-02/51-55

This is to certify that:

PHOENIX TESTLAB did undertake the relevant type examination procedures for the radio equipment identified below which was found to be in compliance with the essential requirements of Radio Equipment Directive (RED) 2014/53/EU subject to any conditions in the annex attached hereto.

Certificate No.	18-212178
Manufacturer	Shanghai Sunmi Technology Co.,Ltd.
Address	Room 505 No.388 Song Hu Road, Shanghai, China
Product Description	Wireless data ordering system; Terminal with WiFi, Bluetooth and Non-specific Short Range Device
Brand Name / Model Name	SUNMI / T7820

The radio equipment meets the following essential requirements

Article 3.1 a): Health and Safety	Conform
Article 3.1 b): Electromagnetic Compatibility	Conform
Article 3.2: Effective and Efficient Use of Radio Spectrum	Conform
Additional Essential Requirements:	Not applicable

Date of issue

pages.

2018-09-17

Expiry date:

2023-09-16

This certificate remains valid unless cancelled or revoked, provided the conditions in the attached annex are complied with. The conditions for the validity of this certificate are listed in the Annex.



Phone +49(0)5235-9500-24 +49(0)5235-9500-28 Fax notifiedbody@phoenix-testlab.de

Annex

Technical description	
Frequency Range	Bluetooth: 2402 - 2480 MHz 2.4G WiFi (20 MHz): 2412 - 2472 MHz 2.4G WiFi (40 MHz): 2422 - 2462 MHz 5G WiFi (20 MHz): 5180 - 5240 MHz, 5G WiFi (40 MHz): 5190 - 5230 MHz, Non-specific SRD: 5745 - 5825 MHz
Transmit Power	Bluetooth: 9.90 dBm EIRP 2.4G WiFi: 18.10 dBm EIRP 5G WiFi:15.00 dBm EIRP Non-specific SRD: 13.97 dBm EIRP
Hardware Version	2DD021_V2.01
Software Version	M2_V0.7_20180719_wifionly
System Components	
Battery	JKHS, 3.8V, 3000mAh, Jiade Energy Technology (Zhuhai) Co.,Ltd
Optional Components	
Adapter	JT-M05100BEU,. Input: AC 100V-240V, 50/60Hz 150mA Output: DC 5V, 1000mA, Shenzhen JINGRICHANG Electronic Technology Co.,Ltd
USB Cable	JSUB0016-S01, 100cm, Dong Guan Jia Sheng Electronic Wire Co., Ltd.
Approval documentation	
External / Internal Photos	provided, 7 pages / 4 pages
User Manual	provided, 2 pages
Block Diagram	provided, 1 page
Circuit Diagram	provided, 23 pages
Operational Description	Operational Description, 1 page
PCB Layout	provided, 2 pages / 4 pages
Parts Placement	provided, 2 pages / 2 pages
Parts List	provided, 9 pages
EU Declaration of Conformity	1 page, September 14, 2018
Explanation of compliance Article 10(2) and Article 10(10)	Description in the User Manual
Further Documents	Risk Assessment, 2 pages, September 12, 2018



Applied Standards and Test Reports

Specification	Laboratory	Test Report Number / Version
EN 60950-1:2006+A11:2009+ A1:2010+A12:2011+A2:2013	The State Radio_monitoring_center Testing Center (SRTC)	SRTC2018-9003(R)-0059
EN 50566:2017 EN 62479:2010 EN 62209-2:2010	Shanghai Tejet Communications Technology Co., Ltd Testing Center	2018SAR264 V1.0
Draft ETSI EN 301 489-1 V2.2.0 Final Draft ETSI EN 301 489-3 V2.1.1 Draft ETSI EN 301 489-17 V3.2.0	The State Radio_monitoring_center Testing Center (SRTC)	SRTC2018-9003(R)-0058
ETSI EN 300 328 V2.1.1	The State Radio_monitoring_center Testing Center (SRTC)	SRTC2018-9004(R)- 18081303(D) SRTC2018-9004(R)- 18081303(E) SRTC2018-9004(R)- 18081303(F)
ETSI EN 301 893 V2.1.1	The State Radio_monitoring_center Testing Center (SRTC)	SRTC2018-9004(R) - 18081303(G)
ETSI EN 300 440 V2.1.1	The State Radio_monitoring_center Testing Center (SRTC)	SRTC2018-9004(R)- 18081303(P)

Limitations / Restrictions

Operating Temperature range is -10 ~ 45 degree Celsius (power supply by battery)

0 ~ 40 degree Celsius (power supply by adapter)

Body SAR Separation distance is 5mm.

Notes

4.

1. This certificate will not be valid if the manufacturer makes any changes or modifications to the approved equipment, which have not been notified to, and agreed with PHOENIX TESTLAB.

2. Should the specified regulations or standards be amended during the validity of this certificate, the product(s) is/are to be re-approved prior to it/them being placed on the market.

3. The manufacturer shall take all measures necessary so that the manufacturing process and its monitoring ensure conformity of the manufactured radio equipment with the approved type described in the EU-type examination certificate and with the requirements of Directive 2014/53/EU that apply to it.

The manufacturer shall affix the CE marking to each item of radio equipment that is in conformity with the type described in the EU-type examination certificate and satisfies the applicable requirements of the Directive.

5. The manufacturer shall draw up a written EU declaration of conformity for each radio equipment type and keep it at the disposal of the national authorities for 10 years after the radio equipment has been placed on the market. The EU declaration of conformity shall identify the radio equipment type for which it has been drawn up. A copy of the EU declaration of conformity shall be made available to the relevant authorities upon request.





EU-TYPE EXAMINATION (MODULE B) CERTIFICATE

Radio Equipment Directive (RED) 2014/53/EU

PHOENIX TESTLAB

Notified Body Number 0700

Bundesnetzagentur

Recognised by

BNetzA-bS-02/51-55

This is to certify that:

PHOENIX TESTLAB did undertake the relevant type examination procedures for the radio equipment identified below which was found to be in compliance with the essential requirements of Radio Equipment Directive (RED) 2014/53/EU subject to any conditions in the annex attached hereto.

Certificate No.	18-212167
Manufacturer	Shanghai Sunmi Technology Co.,Ltd.
Address	Room 505 No.388 Song Hu Road Shanghai, China
Product Description	Wireless data ordering system; with GSM, WCDMA, LTE, Bluetooth, WiFi, GPS and Non-specific SRD
Brand Name / Model Name	SUNMI / T7821

The radio equipment meets the following essential requirements Article 3.1 a): Health and Safety Conform Article 3.1 b): Electromagnetic Compatibility Conform Article 3.2: Effective and Efficient Use of Radio Spectrum Conform Additional Essential Requirements: Not applicable

Date of issue Expiry date: 2018-09-14

This certificate remains valid unless cancelled or revoked, provided the conditions in the attached annex are complied with. The conditions for the validity of this certificate are listed in the Annex.



The attached Annex forms part of this certificate. This certificate consists of 4 pages.

PHOENIX TESTLAB GmbH Köniaswinkel 10 D-32825 Blomberg, Germany www.phoenix-testlab.de

2023-09-13

Phone +49(0)5235-9500-24 +49(0)5235-9500-28 Fax notifiedbody@phoenix-testlab.de

Annex

Technical description	
Frequency Range	GSM 850 / 900 / 1800 / 1900 MHz Bluetooth: 2402 - 2480 MHz 2.4G WiFi (20 MHz): 2412 - 2472 MHz 2.4G WiFi (40 MHz): 2422 - 2462 MHz 5G WiFi(20 MHz): 5180 - 5240 MHz 5G WiFi(40 MHz): 5190 - 5230 MHz 5.8G Non-specific SRD: 5745 - 5825 MHz (7 CH) GPS: 1575.42 MHz (Rx) UTRA FDD Band I/VIII E-UTRA FDD Band 1/3/7/20 E-UTRA TDD Band 38/40
Transmit Power	Max. 2W / Max. 1W Bluetooth: 9.9 dBm EIRP 2.4G WiFi: 18.1 dBm EIRP 5G WiFi: 5150-5250 MHz: 15.0 dBm EIRP 5.8G Non-specific SRD: 13.96 dBm EIRP UTRA FDD: 24 dBm E-UTRA FDD/TDD: 23 dBm
Hardware Version	2DD021_V2.01
Software Version	M2_V0.6_20180716_4G
System Components	
Battery	JKHS, 3.8V 3000mAh, Jiade Energy Technology (Zhuhai) Co.,Ltd.
Optional Components	
Optional Components Adapter	JT-M05100BEU, Input: AC 100-240V 50/60Hz 0.15A Output: DC 5.0V 1000mA, ShenZhen JINGRICHANG Electronic Technology Co.,LTD
	Output: DC 5.0V 1000mA, ShenZhen JINGRICHANG Electronic
Adapter	Output: DC 5.0V 1000mA, ShenZhen JINGRICHANG Electronic Technology Co.,LTD JSUB0016-S01, 100cm, Dong Guan Jia Sheng Electronic Wire
Adapter USB	Output: DC 5.0V 1000mA, ShenZhen JINGRICHANG Electronic Technology Co.,LTD JSUB0016-S01, 100cm, Dong Guan Jia Sheng Electronic Wire
Adapter USB Approval documentation	Output: DC 5.0V 1000mA, ShenZhen JINGRICHANG Electronic Technology Co.,LTD JSUB0016-S01, 100cm, Dong Guan Jia Sheng Electronic Wire Co.,Ltd
Adapter USB Approval documentation External / Internal Photos	Output: DC 5.0V 1000mA, ShenZhen JINGRICHANG Electronic Technology Co.,LTD JSUB0016-S01, 100cm, Dong Guan Jia Sheng Electronic Wire Co.,Ltd provided, 4 pages / 10 pages / 1 page
Adapter USB Approval documentation External / Internal Photos User Manual	Output: DC 5.0V 1000mA, ShenZhen JINGRICHANG Electronic Technology Co.,LTD JSUB0016-S01, 100cm, Dong Guan Jia Sheng Electronic Wire Co.,Ltd provided, 4 pages / 10 pages / 1 page provided, 2 pages
Adapter USB Approval documentation External / Internal Photos User Manual Block Diagram	Output: DC 5.0V 1000mA, ShenZhen JINGRICHANG Electronic Technology Co.,LTD JSUB0016-S01, 100cm, Dong Guan Jia Sheng Electronic Wire Co.,Ltd provided, 4 pages / 10 pages / 1 page provided, 2 pages provided, 1 page
Adapter USB Approval documentation External / Internal Photos User Manual Block Diagram Circuit Diagram	Output: DC 5.0V 1000mA, ShenZhen JINGRICHANG Electronic Technology Co.,LTD JSUB0016-S01, 100cm, Dong Guan Jia Sheng Electronic Wire Co.,Ltd provided, 4 pages / 10 pages / 1 page provided, 2 pages provided, 1 page provided, 33 pages
Adapter USB Approval documentation External / Internal Photos User Manual Block Diagram Circuit Diagram Operational Description	Output: DC 5.0V 1000mA, ShenZhen JINGRICHANG Electronic Technology Co.,LTD JSUB0016-S01, 100cm, Dong Guan Jia Sheng Electronic Wire Co.,Ltd provided, 4 pages / 10 pages / 1 page provided, 2 pages provided, 1 page provided, 33 pages OPERATIONAL DESCRIPTION, 3 pages
Adapter USB Approval documentation External / Internal Photos User Manual Block Diagram Circuit Diagram Operational Description Parts Placement	Output: DC 5.0V 1000mA, ShenZhen JINGRICHANG Electronic Technology Co.,LTD JSUB0016-S01, 100cm, Dong Guan Jia Sheng Electronic Wire Co.,Ltd provided, 4 pages / 10 pages / 1 page provided, 2 pages provided, 1 page provided, 33 pages OPERATIONAL DESCRIPTION, 3 pages provided, 1 page x 2
Adapter USB Approval documentation External / Internal Photos User Manual Block Diagram Circuit Diagram Operational Description Parts Placement PCB Layout	Output: DC 5.0V 1000mA, ShenZhen JINGRICHANG Electronic Technology Co.,LTD JSUB0016-S01, 100cm, Dong Guan Jia Sheng Electronic Wire Co.,Ltd provided, 4 pages / 10 pages / 1 page provided, 2 pages provided, 1 page provided, 33 pages OPERATIONAL DESCRIPTION, 3 pages provided, 1 page x 2 provided, 10 pages
Adapter USB Approval documentation External / Internal Photos User Manual Block Diagram Circuit Diagram Operational Description Parts Placement PCB Layout Parts List	Output: DC 5.0V 1000mA, ShenZhen JINGRICHANG Electronic Technology Co.,LTD JSUB0016-S01, 100cm, Dong Guan Jia Sheng Electronic Wire Co.,Ltd provided, 4 pages / 10 pages / 1 page provided, 2 pages provided, 1 page provided, 33 pages OPERATIONAL DESCRIPTION, 3 pages provided, 1 page x 2 provided, 10 pages provided, 8 pages



Applied Standards and Test Reports

Specification	Laboratory	Test Report Number / Version
EN 60950-1:2006+A11:2009+ A1:2010+A12:2011+A2:2013	The State Radio_monitoring_center Testing Center (SRTC)	SRTC2018-9003(R)-0052
EN 50566:2017 EN 62209-2:2010 EN 62479:2010	Shanghai Tejet Communications Technology Co., Ltd Testing Center	2018SAR258 V3.0
Draft ETSI EN 301 489-1 V2.2.0 Final draft ETSI EN 301 489-3 V2.1.1 Draft ETSI EN 301 489-17 V3.2.0 Draft ETSI EN 301 489-19 V2.1.0 Draft ETSI EN 301 489-52 V1.1.0	Shanghai Tejet Communications Technology Co., Ltd Testing Center	2018EMC259 V2.0
ETSI EN 301 511 V12.5.1 ETSI EN 301 908-1 V11.1.1	Shanghai Tejet Communications Technology Co., Ltd Testing Center	2018FTA260 V1.0
ETSI EN 301 511 V12.5.1	Shanghai Tejet Communications Technology Co., Ltd Testing Center	2018FTA261 V1.0
ETSI EN 301 908-2 V11.1.2	Shanghai Tejet Communications Technology Co., Ltd Testing Center	2018FTA262 V1.0
ETSI EN 301 908-13 V11.1.2	Shanghai Tejet Communications Technology Co., Ltd Testing Center	2018FTA263 V1.0
ETSI EN 300 328 V2.1.1	The State Radio_monitoring_center Testing Center (SRTC)	SRTC2018-9004(R)-18080802(D) SRTC2018-9004(R)-18080802(E) SRTC2018-9004(R)-18080802(F)
ETSI EN 301 893 V2.1.1	The State Radio_monitoring_center Testing Center (SRTC)	SRTC2018-9004(R)-18080802(G)
ETSI EN 303 413 V1.1.1	The State Radio_monitoring_center Testing Center (SRTC)	SRTC2018-9004(R)-18080802(J)
ETSI EN 300 440 V2.1.1	The State Radio_monitoring_center Testing Center (SRTC)	SRTC2018-9004(R)-18080802(P)



Limitations / Restrictions

Operating Temperature range -10 - 45°C (power supply by battery)

0 - 40°C (power supply by adapter)

Body SAR Separation distance is 5mm.

This device also contains frequency bands that are not operational in EU member states. Only the frequency bands used in European Union have been assessed for this EU-TYPE EXAMINATION (MODULE B) CERTIFICATE.

Notes

4.

1. This certificate will not be valid if the manufacturer makes any changes or modifications to the approved equipment, which have not been notified to, and agreed with PHOENIX TESTLAB.

2. Should the specified regulations or standards be amended during the validity of this certificate, the product(s) is/are to be re-approved prior to it/them being placed on the market.

3. The manufacturer shall take all measures necessary so that the manufacturing process and its monitoring ensure conformity of the manufactured radio equipment with the approved type described in the EU-type examination certificate and with the requirements of Directive 2014/53/EU that apply to it.

The manufacturer shall affix the CE marking to each item of radio equipment that is in conformity with the type described in the EU-type examination certificate and satisfies the applicable requirements of the Directive.

5. The manufacturer shall draw up a written EU declaration of conformity for each radio equipment type and keep it at the disposal of the national authorities for 10 years after the radio equipment has been placed on the market. The EU declaration of conformity shall identify the radio equipment type for which it has been drawn up. A copy of the EU declaration of conformity shall be made available to the relevant authorities upon request.





EU-TYPE EXAMINATION (MODULE B) CERTIFICATE

Radio Equipment Directive (RED) 2014/53/EU

PHOENIX TESTLAB

Notified Body Number 0700

Recognised by

BNetzA-bS-02/51-55

This is to certify that:

PHOENIX TESTLAB did undertake the relevant type examination procedures for the radio equipment identified below which was found to be in compliance with the essential requirements of Radio Equipment Directive (RED) 2014/53/EU subject to any conditions in the annex attached hereto.

Certificate No.	18-211283
Manufacturer	Shanghai Sunmi Technology Co.,Ltd.
Address	Room 505 No.388 Song Hu Road Shanghai, China
Product Description	Smart POS system; Handheld POS device with WiFi, Bluetooth, GSM, WCDMA, LTE, GPS, NFC and Non-specific Short Range Device
Brand Name / Model Name	SUNMI / W6900

The radio equipment meets the following essential requirements		
Article 3.1 a): Health and Safety	Conform	
Article 3.1 b): Electromagnetic Compatibility	Conform	
Article 3.2: Effective and Efficient Use of Radio Spectrum	Conform	
Additional Essential Requirements:	Not applicable	


Date of issue

2018-06-19

Expiry date:

2023-06-18

This certificate remains valid unless cancelled or revoked, provided the conditions in the attached annex are complied with. The conditions for the validity of this certificate are listed in the Annex.



The attached Annex forms part of this certificate. This certificate consists of 5 pages.

Phone +49(0)5235-9500-24 Fax +49(0)5235-9500-28 notifiedbody@phoenix-testlab.de

Annex

Technical description

Frequency Range	GSM 900 / DCS 1800 MHz Bluetooth: 2402 - 2480 MHz 2.4G WiFi (20 MHz): 2412 - 2472 MHz 2.4G WiFi (40 MHz): 2422 - 2462 MHz 5G WiFi (20 MHz): 5180 - 5240 MHz 5G WiFi (40 MHz): 5190 - 5230 MHz GPS: 1575.42 MHz (Rx) UTRA FDD Band I/VIII E-UTRA FDD Band 1/3/7/20 E-UTRA TDD Band 38/40 NFC: 13.56 MHz Non-specific SRD: 5745 - 5825 MHz
Transmit Power	Max. 2W / Max. 1W Bluetooth: 9.10 dBm EIRP 2.4G WiFi: 18.20 dBm EIRP 5G WiFi: 16.40 dBm EIRP UTRA FDD: 24 dBm E-UTRA FDD/TDD: 23 dBm NFC: -7.27 dBuA/m at 10m Non-specific SRD: 11.59 dBm EIRP
Hardware Version	V1.1
Software Version	B0451_B1BOM_V1.0.1_20180427
System Components	
Optional Components	
Adapter 1	TPA-46050200VU, Shenzhen Tianyin Electronics Co.,Ltd. Input: AC 100V-240V, 50/60Hz 300mA Output: DC 5V, 2000mA
Adapter 2	TPA-59050200BU, Shenzhen Tianyin Electronics Co.,Ltd. Input: AC 100V-240V, 50/60Hz 300mA Output: DC 5V, 2000mA



Approval documentation

External / Internal Photos	provided, 6 pages / 11 pages
User Manual	provided, 2 pages
Block Diagram	provided, 1 page
Circuit Diagram	provided, 21 pages / 2 pages
Operational Description	Operational Description, 8 pages
PCB Layout	provided, 8 pages / 4 pages
Parts Placement	provided, 2 pages / 2 pages
Parts List	provided, 10 pages / 1 page
EU Declaration of Conformity	4 pages, June 06, 2018
Explanation of compliance Article 10(2) and Article 10(10)	Description in the User Manual
Further Documents	Risk Assessment, 3 pages, June 06, 2018



Phone +49(0)5235-9500-24 Fax +49(0)5235-9500-28 notifiedbody@phoenix-testlab.de

Applied Standards and Test Reports

Specification	Laboratory	Test Report Number / Version
EN 60950-1:2006+A11:2009+ A1:2010+A12:2011+A2:2013	Shenzhen BALUN Technology Co., Ltd.	BL-EC1850201-101 Rev. 02
EN 50566:2017 EN 62479:2010 EN 62209-2:2010	Shanghai Tejet Communications Technology Co., Ltd Testing Center	2018SAR156 V2.0
Draft ETSI EN 301 489-1 V2.2.0 Final Draft ETSI EN 301 489-3 V2.1.1 Draft ETSI EN 301 489-17 V3.2.0 Draft ETSI EN 301 489-19 V2.1.0 Draft ETSI EN 301 489-52 V1.1.0	Shanghai Tejet Communications Technology Co., Ltd Testing Center	2018EMC157 V1.0
ETSI EN 301 511 V12.5.1	Shanghai Tejet Communications Technology Co., Ltd Testing Center	2018FTA153 V1.0
ETSI EN 301 908-2 V11.1.2	Shanghai Tejet Communications Technology Co., Ltd Testing Center	2018FTA154 V1.0
ETSI EN 301 908-13 V11.1.2	Shanghai Tejet Communications Technology Co., Ltd Testing Center	2018FTA155 V1.0
ETSI EN 301 511 V12.5.1 ETSI EN 301 908-1 V11.1.1	Shanghai Tejet Communications Technology Co., Ltd Testing Center	2018RSE158 V1.0
ETSI EN 300 328 V2.1.1	Shenzhen BALUN Technology Co., Ltd.	BL-EC1850201-601 BL-EC1850201-602
ETSI EN 301 893 V2.1.1	Shenzhen BALUN Technology Co., Ltd.	BL-EC1850201-603 Rev. 02
Final Draft ETSI EN 300 440 V2.2.1	Shenzhen BALUN Technology Co., Ltd.	BL-EC1850201-604 Rev. 02
ETSI EN 303 413 V1.1.1	Shenzhen BALUN Technology Co., Ltd.	BL-EC1850201-605
ETSI EN 300 330 V2.1.1	Shenzhen BALUN Technology Co., Ltd.	BL-EC1850201-401

Limitations / Restrictions

Operating Temperature range is -10 ~ 45 degree Celsius (Power by battery) Operating Temperature range is 0 ~ 40 degree Celsius (Power by adapter)



Notes

1. This certificate will not be valid if the manufacturer makes any changes or modifications to the approved equipment, which have not been notified to, and agreed with PHOENIX TESTLAB.

2. Should the specified regulations or standards be amended during the validity of this certificate, the product(s) is/are to be re-approved prior to it/them being placed on the market.

3. The manufacturer shall take all measures necessary so that the manufacturing process and its monitoring ensure conformity of the manufactured radio equipment with the approved type described in the EU-type examination certificate and with the requirements of Directive 2014/53/EU that apply to it.



The manufacturer shall affix the CE marking to each item of radio equipment that is in conformity with the type described in the EU-type examination certificate and satisfies the applicable requirements of the Directive.

5. The manufacturer shall draw up a written EU declaration of conformity for each radio equipment type and keep it at the disposal of the national authorities for 10 years after the radio equipment has been placed on the market. The EU declaration of conformity shall identify the radio equipment type for which it has been drawn up. A copy of the EU declaration of conformity shall be made available to the relevant authorities upon request.





EU-TYPE EXAMINATION (MODULE B) CERTIFICATE

Radio Equipment Directive (RED) 2014/53/EU

PHOENIX TESTLAB

Notified Body Number 0700

Recognised by

BNetzA-bS-02/51-55

This is to certify that:

PHOENIX TESTLAB did undertake the relevant type examination procedures for the radio equipment identified below which was found to be in compliance with the essential requirements of Radio Equipment Directive (RED) 2014/53/EU subject to any conditions in the annex attached hereto.

Certificate No.	18-211363		
Manufacturer	Shanghai Sunmi Technology Co.,Ltd.		
Address	Room 505, KIC Plaza, No.388 Song Hu Road Yang Pu District, Shanghai, China		
Product Description	Smart POS System; with GSM, WCDMA, LTE, Bluetooth, WIFI, Non-specific SRD, NFC and GPS		
Brand Name / Model Name	SUNMI / T6800		
The radio equipment meets the following essential requirements			
Article 3.1 a): Health and Safety	Conform		
Article 3.1 b): Electromagnetic Compatibility	Conform		
Article 3.2: Effective and Efficient Use of Radio S	pectrum Conform		
Additional Essential Requirements:	Not applicable		


Date of issue

2018-06-29

Expiry date:

2023-06-28

This certificate remains valid unless cancelled or revoked, provided the conditions in the attached annex are complied with. The conditions for the validity of this certificate are listed in the Annex.



The attached Annex forms part of this certificate. This certificate consists of 5 pages.

Phone +49(0)5235-9500-24 Fax +49(0)5235-9500-28 notifiedbody@phoenix-testlab.de

Annex

Technical description

Frequency Range	GSM 900/1800 MHz UTRA FDD Band I/VIII E-UTRA FDD Band 1/3/7/20 E-UTRA FDD Band 38/40 Bluetooth: 2402 - 2480 MHz 2.4G WiFi(HT20): 2412 - 2472 MHz 2.4G WiFi(HT40): 2422 - 2462 MHz 5G WiFi(H20): 5180 - 5240 MHz 5G WiFi(H40): 5190 - 5230 MHz Non-specific SRD: 5745 - 5825 MHz NFC:13.56 MHz GPS: 1575.42 MHz(Rx)
Transmit Power	Max. 2W/Max. 1W UTRA FDD: 24 dBm E-UTRA FDD/TDD: 23 dBm Bluetooth: 9.79 dBm EIRP 2.4G WiFi: 16.88 dBm EIRP 5G WiFi: 14.50 dBm EIRP Non-Specific SRD: 9.55 dBm EIRP NFC: 13.414 dBµA/m at 10m
Hardware Version	A596b
Software Version	ZQP1168_V010_180308
System Components	
Battery	ZQP1168, 3.8V/3000mAh
Optional Components	
Adapter 1	TPA-46050100VU Input:100 - 240V, 50/60Hz, 0.15A; Output: 5V/1A (Shenzhen TianYin Electronics Co.,Ltd.)
Adapter 2	TPA-05A050100BU01 Input:100 - 240V, 50/60Hz, 0.15A; Output: 5V/1A (Shenzhen TianYin Electronics Co.,Ltd.)
USB Cable	L37B-051000100



Approval documentation

External / Internal Photos	Provided, 5 pages / 9 pages
User Manual	Product Description, 2 pages
Block Diagram	Provided, 1 page
Circuit Diagram	Provided, 38 pages
Operational Description	OPERATIONAL DESCRIPTION, 2 pages
PCB Layout	Provided, 8 pages/ 1 page/ 4 pages
Parts Placement	Provided, 2 pages/ 1 page/ 1 page
Parts List	Provided, 6 pages
EU Declaration of Conformity	2 pages, June 22, 2018
Explanation of compliance Article 10(2) and Article 10(10)	Description in the User Manual
Further Documents	Risk Assessment, 1 page, June 21, 2018



Applied Standards and Test Reports

Applica standa do ana rost rispor		
Specification	Laboratory	Test Report Number / Version
EN 60950-1:2006+A11:2009+ A1:2010+A12:2011+A2:2013	East China Institute of Telecommunications	I18D00072-SAF01 Rev.01
EN 62471:2008	Centre Testing International Group Co., Ltd.	EED31K000449
EN 50566:2017 EN 62209-2:2010 EN 50663:2017 EN 62479:2010	Shenzhen BALUN Technology Co.,Ltd.	BL-SZ1840341-701 Rev.03
EN 50566:2017 EN 62209-2:2010 EN 50663:2017	East China Institute of Telecommunications	I18D00072-SAR01 Rev.01
Draft ETSI EN 301 489-1 V2.2.0 Final draft ETSI EN 301 489-3 V2.1.1	East China Institute of Telecommunications	I18D00072-EMC01
Draft ETSI EN 301 489-17 V3.2.0 Draft ETSI EN 301 489-19 V2.1.0 Draft ETSI EN 301 489-52 V1.1.0 EN 55032: 2015 EN 55035: 2017		
ETSI EN 301 511 V12.5.1	East China Institute of Telecommunications	I18D00072-RFA01 Rev.01
ETSI EN 301 908-1 V11.1.1 ETSI EN 301 908-2 V11.1.2	East China Institute of Telecommunications	I18D00072-RFA02 Rev.01
ETSI EN 301 908-1 V11.1.1 ETSI EN 301 908-13 V11.1.2	East China Institute of Telecommunications	I18D00072-RFA03
ETSI EN 300 328 V2.1.1	East China Institute of Telecommunications	I18D00072-SRD01 Rev.01 I18D00072-SRD02 Rev.01 I18D00072-SRD03 Rev.01
ETSI EN 301 893 V2.1.1	Shenzhen BALUN Technology Co.,Ltd.	BL-SZ1840341-601 Rev.02
ETSI EN 300 330 V2.1.1	East China Institute of Telecommunications	I18D00072-EMC04 Rev.02
Final draft ETSI EN 300 440 V2.2.1	Shenzhen BALUN Technology Co.,Ltd.	BL-SZ1840341-602 Rev.03
ETSI EN 303 413 V1.1.1	East China Institute of Telecommunications	I18D00072-SRD04



Limitations / Restrictions

- Operating Temperature range is 0 +40 degree Celsius.
- Body SAR Separation distance is 5mm.

Notes

1. This certificate will not be valid if the manufacturer makes any changes or modifications to the approved equipment, which have not been notified to, and agreed with PHOENIX TESTLAB.

2. Should the specified regulations or standards be amended during the validity of this certificate, the product(s) is/are to be re-approved prior to it/them being placed on the market.

3. The manufacturer shall take all measures necessary so that the manufacturing process and its monitoring ensure conformity of the manufactured radio equipment with the approved type described in the EU-type examination certificate and with the requirements of Directive 2014/53/EU that apply to it.



The manufacturer shall affix the CE marking to each item of radio equipment that is in conformity with the type described in the EU-type examination certificate and satisfies the applicable requirements of the Directive.

5. The manufacturer shall draw up a written EU declaration of conformity for each radio equipment type and keep it at the disposal of the national authorities for 10 years after the radio equipment has been placed on the market. The EU declaration of conformity shall identify the radio equipment type for which it has been drawn up. A copy of the EU declaration of conformity shall be made available to the relevant authorities upon request.

